


SCHOOL SNAPSHOTS

Student count Demographics Strategic Plan Metrics



(ilia)











NOVEMBER 2022



259 STUDENTS

SY 21-22 STRATEGIC PLAN METRICS

45%

Free & Reduced Lunch

22%

Individualized Education Program 10%

English Learners

44%

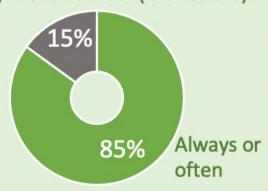
Students of the Global Majority





CHAMPLAIN ELEMENTARY

Students reported feeling that they belong in their school (Grades 3-5).















SUSPENSIONS



216
STUDENTS

STRATEGIC PLAN METRICS

57%

Free & Reduced Lunch

17%

Individualized Education Program 19%

English Learners

60%

Students of the Global Majority

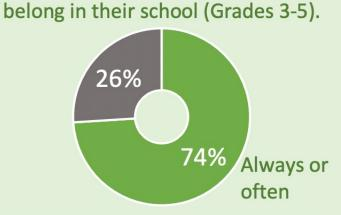




EDMUNDS ELEMENTARY

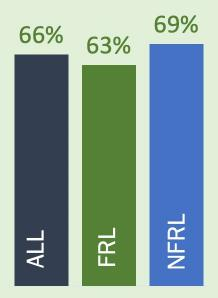
1

Students reported feeling that they





2



THIRD GRADERS ON GRADE LEVEL IN READING



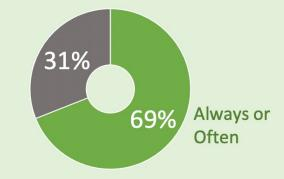
TEACHERS OF THE GLOBAL MAJORITY



5



SUSPENSIONS





SY 21-22 STRATEGIC PLAN METRICS

SCHOOL YEAR 22-23 DEMOGRAPHIC SNAPSHOT

23%
Individualized Education
Program

14% English Learners

43% Students of the Global Majority

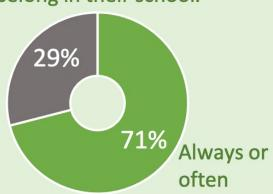




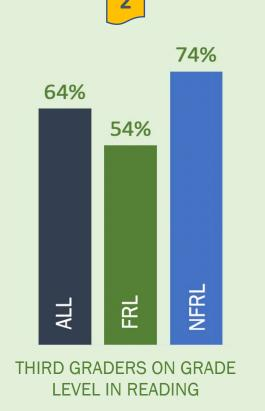
JJ FLYNN ELEMENTARY

1

Students reported feeling that they belong in their school.







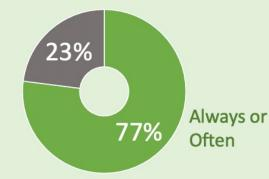








SUSPENSIONS





230 STUDENTS

STRATEGIC PLAN METRICS

60%

Free & Reduced Lunch

13%

Individualized Education Program 22%

English Learners

60%

Students of the Global Majority

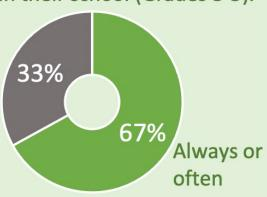


9

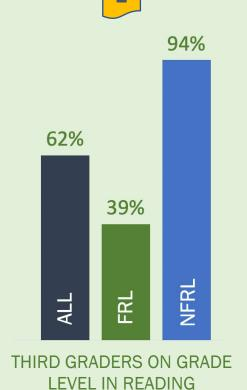
INTEGRATED ARTS ACADEMY

1

Students reported feeling that they belong in their school (Grades 3-5).











SUSPENSIONS



19%

Individualized Education Program

22%

English Learners

63%

Students of the Global Majority





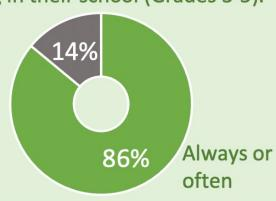
SUSTAINABILITY ACADEMY

66%

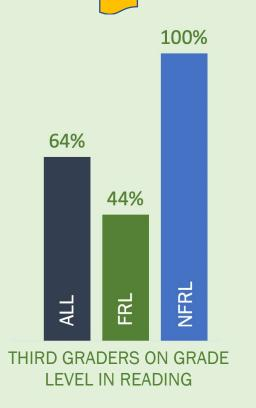
Free & Reduced

Lunch

Students reported feeling that they belong in their school (Grades 3-5).











TEACHERS OF THE **GLOBAL MAJORITY**







SUSPENSIONS





230 STUDENTS

SY 21-22 STRATEGIC PLAN METRICS

40%

Free & Reduced Lunch

22%

Individualized Education Program 10%

English Learners

42%

Students of the Global Majority



CP SMITH ELEMENTARY

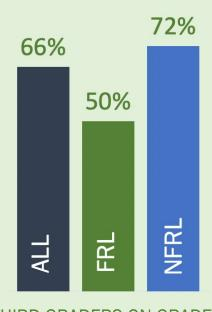
1

Students reported feeling that they belong in their school (Grades 3-5).





2



THIRD GRADERS ON GRADE LEVEL IN READING

4



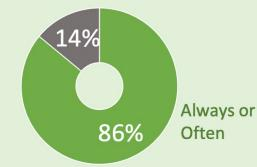
TEACHERS OF THE GLOBAL MAJORITY



5



SUSPENSIONS





370 STUDENTS

STRATEGIC PLAN METRI

52%

Free & Reduced Lunch

20%

Individualized Education Program 14%

English Learners

42%

Students of the Global Majority

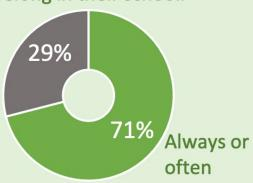


The same

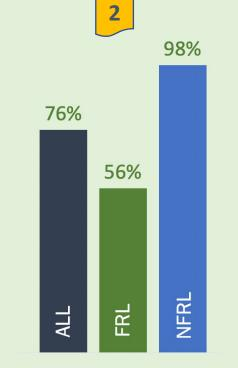
EDMUNDS MIDDLE SCHOOL

1

Students reported feeling that they belong in their school.







EIGHTH GRADERS ON GRADE LEVEL IN READING



TEACHERS OF THE GLOBAL MAJORITY







SUSPENSIONS





337 **STUDENTS**

STRATEGIC PLAN METRICS

51% Free & Reduced

Lunch

22% Individualized Education Program

16% **English Learners**

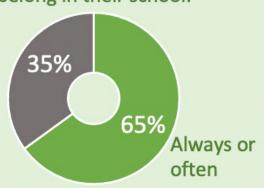
34% Students of the Global Majority



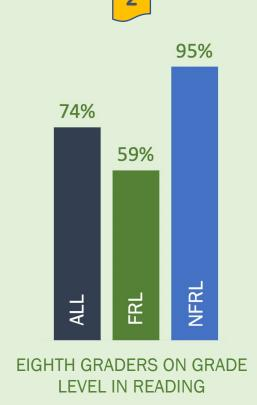



HUNT MIDDLE SCHOOL


Students reported feeling that they belong in their school.



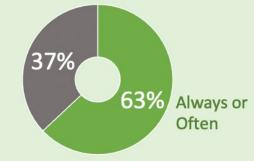








SUSPENSIONS





932
STUDENTS

49%

Free & Reduced Lunch

18%

Individualized Education Program 13%

English Learners

37%

Students of the Global Majority





METRICS

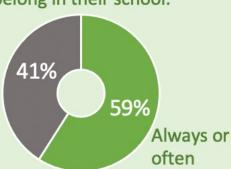
PLAN

STRATEGIC

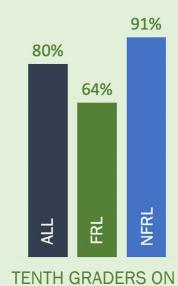
BURLINGTON HIGH SCHOOL

1

Students reported feeling that they belong in their school.







GRADE LEVEL IN

READING



GRADUATION RATES (20-21)

4-year: 72.8% graduated 6-year: 80.2% graduated

Over 80% of 21-22 graduates planned to attend college.



STUDENTS OF THE GLOBAL MAJORITY IN ADVANCED COURSEWORK







TEACHERS OF THE GLOBAL MAJORITY





SUSPENSIONS





68 STUDENTS

METRICS

PLAN

STRATEGIC

65%

Free & Reduced Lunch

43%

Individualized Education Program 0%

English Learners

26%

Students of the Global Majority







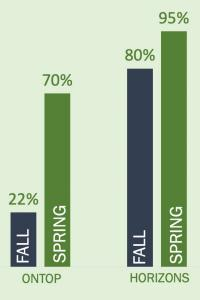
ONTOP/HORIZONS

1

Students reported feeling that they belong in their school.







READING COMPREHENSION GROWTH

OnTop and Horizons are the Burlington School District's alternative high schools.

Approximately 65 students per year attend these schools to provide flexible pathways to graduation.



87% of eligible students graduated in 21-22.





TEACHERS OF THE GLOBAL MAJORITY



SUSPENSIONS





219 **STUDENTS**

STRATEGIC PLAN METRICS

32%

Free & Reduced Lunch

17%

Individualized Education Program

11%

English Learners

23%

Students of the Global Majority





BURLINGTON TECHNICAL

Students reported feeling that they belong in their school.



62%

OF STUDENTS EARNED POST-SECONDARY **CREDITS**

11.4%

OF STUDENTS EARNED INDUSTRY-RECOGNIZED **CREDENTIALS**

91% of students went on to a job, post-secondary education or the military.

Design & Illustration

Digital Media

Health Sciences

Aviation & Aerospace Tech

Intro to Health Care

Homeland Security

Automotive Sci & Tech

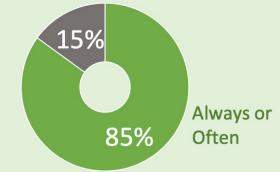
Autobody Repair

Culinary/Prof Foods

Human Services

Pre-Tech







149 **STUDENTS**

SY 21-22 STRATEGIC PLAN METRICS

81%

Free & Reduced Lunch

35%

Individualized Education Program

N/A

English Learners

51%

Students of the Global Majority







EARLY EDUCATION

9 Classrooms total - including PreK at 5 BSD Elementary Schools.





All PreK students attend school for more than the 10 hour state minimum requirement.

TEACHERS OF THE **GLOBAL MAJORITY**



SUSPENSION

All PreK classrooms hold Restorative Circles 1-2 times per week.